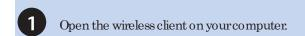
FREESPOT Setup Guide

for Computers

Windows/Mac





2 Select"tomakomai_free_wi-fi"



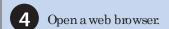
3 Enter "tomakomai" for the security key (password)

Windows



Mac









Follow the instructions on the screen. Agree to the terms of service. Select Finail Account and Send Finail, then click Send Finail.



Your email client will open. Send the email message as is and the registration URLwill be emailed to you shortly. Click the URL to finish registration.

Your email address was successfully registered.

Your account is available for 183 days from your last access.

After the expiration date, you will need to register your email address again.

OK

7 Enjoy the Internet!





Your registration will be valid for 6 months, during which you can use FRFESPOT without having to log in. After the registration expires, you will have to register your email again to use FRFESPOT.

FREESPOT Setup Guide

for Mobile Devices

Android



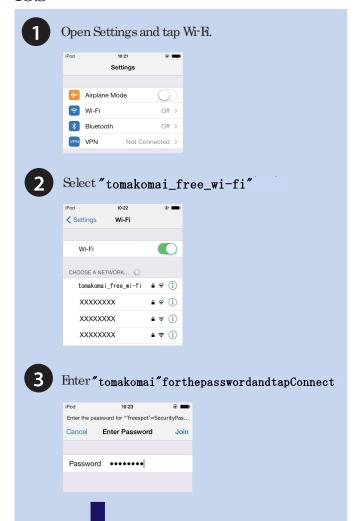
2 Select "tomakomai_free_wi-fi"



3 Enter "tomakomai" for the password and tap Connect



iOS





Follow the instructions on the screen. Agree to the terms of service. Select Email Account and Send Email, then tap Send Email.



Your email client will open. Send the email message as is and the registration URLwill be emailed to you shortly. Tap the URL to finish registration.

Your email address was successfully registered.

Your account is available for 183 days from your last access.

After the expiration date, you will need to register your email address again.

OK

7 Fhjoy the Internet!

Your registration will be valid for 6 months, during which you can use FREESPOT without having to log in. After the registration expires, you will have to register your email again to use FREESPOT.

35020514-01 2014-05